

Actuarial valuation as at 31 March 2013

Powys County Council Pension Fund



Prepared for Powys County Council

The Administering Authority of the Powys County Council Pension Fund

Prepared by Chris Archer FIA

Becky Durran FIA Aon Hewitt Ltd

Date 31 March 2014

Aon Hewitt Limited | Registered in England & Wales No. 4396810 | Registered office: 8 Devonshire Square London EC2M 4PL aonhewitt.co.uk

Copyright © 2014 Aon Hewitt Limited. All rights reserved.

Authorised and regulated by the Financial Conduct Authority.

This report and any enclosures or attachments are prepared on the understanding that it is solely for the benefit of the addressee(s). Unless we provide express prior written consent no part of this report should be reproduced, distributed or communicated to anyone else and, in providing this report, we do not accept or assume any responsibility for any other purpose or to anyone other than the addressee(s) of this report.

Disclaimer

This report and any attachments and enclosures were prepared under the terms of our Agreement with Powys County Council and on the understanding that it is solely for the benefit of Powys County Council. Unless we provide express prior written consent no part of this report may be reproduced, distributed or communicated to anyone else and, in providing this report we do not accept or assume any responsibility for any other purpose than that described herein or to anyone other than the addressees of the report.

At the request of the addressees, we have consented to their releasing a copy of this report to certain parties and/or via certain communication routes. We consent on the basis that there is no duty of care established toward, and Aon Hewitt disclaims any responsibility or liability arising from, any person having access to the report either directly from Powys County Council, indirectly from a third party or through any other means. No recipients of the report as a result of that consent are permitted to reproduce, distribute or communicate any part of this report to any other party.

Any third party using this report does so entirely at its own risk and no third party is entitled to rely on this report for any purpose whatsoever.

No decisions should be taken on the basis of this report by any party other than our client, Powys County Council, and nothing in this report removes the need for readers to take proper advice in relation to their specific circumstances.

Executive Summary

The key results of the valuation as at 31 March 2013 are set out below.

There was a shortfall of £115.7M relative to the past service liabilities



The aggregate Employer future service contribution rate in respect of the benefits provided by the 2014 Scheme is 15.3% of Pensionable Pay.

The aggregate Employer contribution rate required to restore the funding ratio to 100% using a recovery period of 25 years from 1 April 2014, is 22.5% of Pensionable Pay (if the membership remains broadly stable and pay increases are in line with our assumptions). The comparable figure at the previous valuation was 21.8% of Pensionable Pay.

The contributions payable by each Employer or group of Employers may differ because they allow for each Employer's or group's particular membership profile and funding ratio, and assumptions and recovery periods appropriate to their circumstances.

Actuarial valuation as at 31 March 2013 Powys County Council Pension Fund

Contents

Introduction	1
Update since the previous valuation	2
Membership data	
Benefits valued	6
Asset data	7
Funding objective	
Summary of method and assumptions	
Past service results	
Reasons for change in past service position	. 12
Addressing the shortfall	
Cost to the Employers of future benefits	
Low risk funding measure	
Risks and uncertainties	
Individual Employer contribution rates	. 18
Final comments	
Appendix 1: Legal framework	. 20
Appendix 2: Membership data	
Appendix 3: Membership data by Employer	
Appendix 4: Benefits	
Appendix 5: Consolidated revenue account	. 29
Appendix 6: Employer funding strategies	
Appendix 7: Assumptions used to evaluate the liabilities	. 31
Appendix 8: Assumptions for low risk measure	. 34
Appendix 9: Membership experience	
Appendix 10: Current contribution rates	. 36
Appendix 11: Rates and Adjustments Certificate	
Appendix 12: Glossary	. 41

Introduction

This report has been prepared for the Administering Authority. It sets out the results and conclusions of the valuation as at 31 March 2013.

This is our actuarial valuation report. It draws together other pieces of work and advice from throughout the valuation process. Appendix 1 sets out the legal framework within which the valuation has been completed.

Throughout this report, assets and liabilities in respect of defined contribution additional voluntary contributions (or AVCs) have been excluded.

Some shorthand used in this report is explained opposite. Some technical pensions terms are explained in the Glossary in Appendix 12.

Shorthand

Fund

Powys County Council Pension Fund

Administering Authority

Powys County Council, the Administering Authority of the Powys County Council Pension Fund

Employers

Powys County Council, and other Employers with employees participating in the Fund

Regulations

The Local Government Pension Scheme Regulations (see Appendix 12)

Pensionable Pay

As defined in the Regulations

Pensionable Service

Periods of membership, as defined in the Regulations

Snapshot view

The report concentrates on the Fund's financial position at the valuation date. As time moves on, the Fund's finances will fluctuate. If you are reading this report some time after the valuation date, the Fund's financial position could have changed significantly.

Update since the previous valuation

The key results from the previous valuation as at 31 March 2010 were:

The Fund's assets were £323.8M and the past service liabilities were £453.3M, which corresponded to a shortfall of £129.5M and a **funding ratio** of 71%.

The aggregate Employer future service contribution rate was 14.8% of Pensionable Pay.

The Administering Authority agreed Employer contributions from 1 April 2011 designed to restore the funding ratio to 100% over a period not exceeding 25 years.

The resulting anticipated aggregate Employer contributions were

- The Employer future service contribution rate of 14.8% of Pensionable Pay plus
- Additional anticipated monetary amounts as follows

Year	Aggregate shortfall contribution (£M)
2011/12	6.6
2012/13	6.9
2013/14	7.1

The annual shortfall contributions above are the aggregate of the shortfall contributions anticipated for individual employers in each year. Some employers have a contribution rate expressed as a percentage of pay, and the figures above are based on the anticipated payroll figures provided for the last valuation.

The monetary shortfall amounts payable were assumed to increase on 1 April 2014 and each 1 April thereafter by approximately 5.3% a year.

In addition the Employers paid contributions in respect of any additional strains arising on early retirement or increases in benefits.

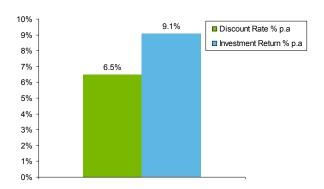
In addition, members paid contributions required under the Regulations.

Financial development

To illustrate the Fund's financial development since the previous valuation, we compare below key financial assumptions made at the previous valuation with what actually happened.

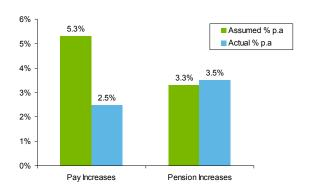
Investment return (or discount rate)

The investment return has been higher than the discount rate assumed.



Inflationary pay and pension increases

Increases to pay were lower than assumed. Increases to pensions in payment were slightly higher than assumed



Where material we show the financial impact of the above developments later in this report.

Other key developments since the previous valuation

As well as the contributions paid to the Fund since the previous valuation and the returns achieved on the Fund's assets, there have been the following material developments since the previous valuation:

Change to pension increases

The Government announced in 2010 that pension increases in deferment and payment (in excess of GMPs) for public sector pension schemes should be determined by reference to the Consumer Prices Index (CPI) rather than the Retail Prices Index (RPI) for all benefits.

This change was reflected in our previous valuation.

Changes to State Pension Age

State Pension Age is currently transitioning from age 65 (60 for women) to age 68. The Chancellor recently announced proposals for how further changes in State Pension Age will be linked to future changes in longevity. This will affect the age at which pensions are normally paid under the 2014 Scheme. This valuation does not allow for these latest proposals. We comment later in this report on the potential effect.

Investment strategy

The Fund has sought to diversify its investment risk by increasing the range of investments to include hedge funds of funds and have reduced their holding of cash. The fund has also increased the number of global equities funds it invests in since the previous valuation.

2014 Scheme

A new scheme applies for Pensionable Service from 1 April 2014. The key features are:

- Career average structure
- Accrual rate of 49ths
- Pensions revalued by CPI before retirement
- Normal Retirement Age linked to State Pension Age
- Changes to member contribution rates, and in particular member contribution rates increased for those earning above £43,000
- Member contribution rates will be based on actual (previously full time equivalent) pay;
- Introduction of a 50/50 option, with member contribution rate and pension accrual rate both half rate
- An underpin to pensions for members within 10 years of age 65 on 1 April 2012.

Benefits for Pensionable Service before 1 April 2014 are protected, and calculated by reference to current retirement ages. The link to final pay remains for active members.

This valuation reflects our current understanding of the benefits to be provided by the new 2014 Scheme.

Benefits payable under Discretionary Compensation Regulations

Regulation 12B of the Benefits Regulations gave power to employing authorities to make a resolution before 31 March 2012 to increase the total membership in the Scheme to reflect the compensation awarded under earlier "Discretionary Compensation Regulations" (as defined in the Regulations) which had previously been paid on a "pay as you go" approach. Powys County Council made a resolution to convert all such pensions with effect from 1 April 2011 and the contributions set out in this report reflect the increased contributions payable by Powys County Council toward those benefits.

The liabilities relating to these benefits have been included in the funding target at both this and the previous valuation.

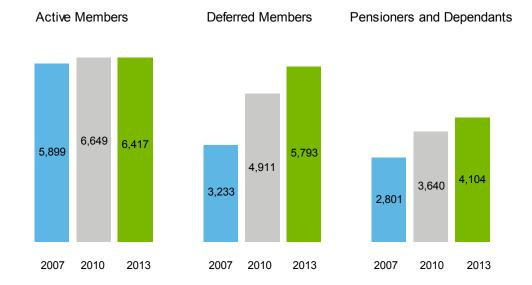
Membership data

This valuation is based on membership data as at 31 March 2013 supplied to us by the Administering Authority.

Summaries of the membership data are included in Appendices 2 and 3.

The chart below shows how the membership profile of the Fund has changed over the last three valuations. During this period, the Fund's total membership has grown by over 4,000 members and there has been a significant increase in the proportion of deferred members, which now represent about 36% of the total Fund membership.

The 2013 (2010) figures for pensioners and dependants exclude the 45 children receiving a pension (40 in 2010) but include 460 pensioners who were previously receiving pensions under the Discretionary Compensation Regulations on a 'pay as you go' basis.



Membership data

We have carried out some general checks to satisfy ourselves that:

- The information used for this valuation is reasonable compared with the information used for the previous valuation and also with that shown in the Fund's Annual Report and Accounts.
- The results of this valuation are consistent with the results of the previous valuation.

However, the results in this report rely entirely on the accuracy of the information supplied. If you believe the data we have used may be incomplete or inaccurate, please let us know.

Pensionable Pay in 2014 Scheme

We have been provided with Pensionable Pay for the year ended 31 March 2013, as defined under the Benefits Regulations which are applicable up to 31 March 2014. A different definition applies for benefits building up after 1 April 2014. In particular certain elements of pay which were previously not pensionable will be included.

In this valuation, we have assumed that members have not received significant non pensionable pay, and hence that Pensionable Pay for membership before and after 1 April 2014 will be broadly similar.

If this is not the case, total Pensionable Pay after 1 April 2014 will be higher than allowed for. The impact on the results of our valuation are:

- We do not expect this to affect the cost of benefit build up as a percentage of Pensionable Pay, although the payroll to which this is applied will be higher, increasing the cost in monetary terms.
- We do not expect it to affect liabilities in respect of past service prior to 31 March 2014 which will continue to be based on the current definition.
- Any shortfall contributions expressed as a percentage of pay will be applied to a higher payroll than anticipated. The shortfall might then be expected to reduce faster than assumed (if experience is otherwise as expected).

Benefits valued

Members are entitled to benefits defined in the Regulations. Different benefits apply to Pensionable Service before 1 April 2008, between 1 April 2008 and 31 March 2014, and after 1 April 2014. A summary of the benefits allowed for in our valuation is given in Appendix 4.

Discretionary benefits

Employers have discretion over payment of certain benefits and it is not practical to allow for the policies of each Employer. Most discretionary benefits are financed as they occur, so the financial impact on this valuation is minimal. No specific allowance has therefore been made for discretionary benefits which are granted at the discretion of the Employer.

GMP equalisation

The Government issued a consultation in 2012 on equalising Guaranteed Minimum Pensions (GMPs) between men and women. However, there remains considerable uncertainty about exactly how this will be carried out in practice. Therefore, at this stage, we have made no allowance for the equalisation of GMPs in the valuation.

State Pension Age changes

Normal Pension Age for Pensionable Service after 1 April 2014 will be State Pension Age. This is currently transitioning from age 65 (60 for women) to age 68 by 2046. Legislation to bring forward the increase to age 67 to 2028 is expected to be enacted in Spring 2014.

We have reflected these known increases in State Pension Age in this valuation. No allowance has been made for the Chancellor's recent announcement on how State Pension Age might be linked to future increases in longevity. We comment later in this report on this.

2013 Local Government Pension Scheme Regulations

The Local Government Pension Scheme (LGPS) Regulations 2013 and the Local Government Pension Scheme (Transitional Provisions, Savings and Amendment) Regulations 2014 come into force on 1 April 2014.

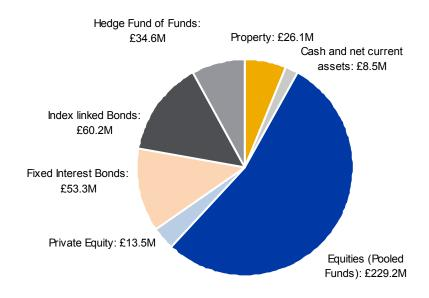
Our valuation reflects our understanding of the Regulations currently available. Any future changes may affect the conclusions in this report. However we do not anticipate any significant changes at this time.

We have made no allowance in this valuation for any future potential changes to member contributions or benefits resulting from the cost management mechanism under the Regulations.

Asset data

The audited accounts for the Fund for the year ended 31 March 2013 show the assets were £425.4M at the valuation date.

The assets of £425.4M were invested as follows:



The Statement of Investment Principles describes the Fund's investment strategy as follows:

"The long term investment objectives of the Fund are to:

- Maximise investment returns over the long term within an acceptable level of risk.
- Ensure that sufficient assets are readily available to meet liabilities as they fall due.
- Aim for long-term stability in employers' contribution rates.
- Achieve and maintain funding level at, or close to, 100% of the Fund's liabilities."

Funding objective

Terminology

Past service liabilities

The funding target for a Fund agreed as part of the actuarial valuation.

Funding objective

To hold sufficient and appropriate assets to meet the past service liabilities.

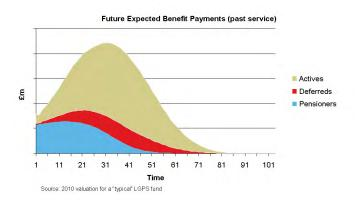
Funding strategy statement

Sets out the Administering Authority's strategy for meeting the funding objective.

The Administering Authority's funding objective is to hold assets which are at least equal to the past service liabilities ie to meet the funding objective.

In order to calculate the past service liabilities and the cost to the Employers of future benefit accrual, the benefits paid out by the Fund are estimated for each year into the future. The estimated benefit payments are then 'discounted back' to the valuation date using an agreed rate of interest known as the discount rate.

The benefit payments from the Fund are expected to be made for a very long period – the chart below shows the cashflow pattern for the current membership of a typical Fund. Some cashflows will be fixed but the majority will be linked to future levels of salary growth and inflation.



The discount rate

The funding strategy statement describes the risk based approach used to set the funding strategy and hence the discount rate. Under this risk based approach:

- The discount rate for long term scheduled bodies assumes indefinite future investment in assets similar to the Fund's holdings at the valuation date (allowing for any known planned changes to the long term investment strategy).
 - The Fund assets are considered to have a better than evens chance of delivering investment returns in excess of the discount rate.
- For admission bodies, we have agreed with the Administering Authority to use the same discount rate as for scheduled bodies. All but one of these employers have a long term scheduled body which has agreed to subsume the liabilities following cessation, and details of employers to which this applies are given in Appendix 6. The other employer is considered to be a long term body providing a statutory service.

An explanation of scheduled bodies, admission bodies and subsumption is given in the Glossary in Appendix 12.

Summary of method and assumptions

The Administering Authority has agreed the assumptions used to calculate the past service liabilities and the cost of future benefit accrual. The table below summarises the key assumptions, together with those used for the previous valuation, and the reasons for any change. Further details of all of the assumptions are set out in Appendix 7.

Assumption	This valuation	Previous valuation	Rationale for change
Discount rate	5.3% pa	6.5% pa	Updated to reflect the Administering Authority's attitude to risk and financial conditions at 31 March 2013.
Rate of revaluation of pension accounts	2.4% pa	N/A	Not required in the 2010 valuation.
Rate of pension increases on non GMPs on post 88GMPs	2.4% pa 2.0% pa	3.3% pa 2.7% pa	Updated to reflect outlook for CPI inflation at 31 March 2013.
Pensionable Pay Increases	3.9% pa	5.3% pa	Updated to reflect outlook at 31 March 2013.
Post-retirement mortality assumption – base table (normal health retirements)	SAPS Normal tables with scaling factors of: Men 100% Women: 100%	SAPS Normal tables with scaling factors of: Men 110% Women: 110%	Updated to reflect the Fund's pensioner mortality experience since the last valuation
Post-retirement mortality assumption – future improvements	CMI 2012 core projections with long-term improvement rate of 1.5% pa	CMI 2009 core projections with long-term improvement rate of 1.25% pa	Updated to reflect our current views and the latest research

We show below the assumed life expectancies at age 65 for current members resulting from these post retirement mortality assumptions and the assumptions used at the previous valuation.

Assumed Life expectancy	Member cu	rrently aged 65	Member cu	rrently aged 45
at age 65	This valuation	Previous valuation	This valuation	Previous valuation
Men Women	22.8 25.3	21.7 23.9	25.0 27.6	23.5 25.8

We believe these assumptions are appropriate for the purposes of the valuation, and setting Employer contributions to the Fund.

Copyright © 2014 Aon Hewitt Limited. All rights reserved.

As for the previous valuation, the past service liabilities have been calculated using the projected unit method. This method, with a one year control period, has also been used to calculate the cost of future benefits building up for most Employers. The attained age method has been used for some Employers who do not permit new employees to join the Fund.

The costs of providing the cash sum on death in service in the period since the previous valuation have been pooled across all Employers in the Fund.

Past service results

A comparison of the Fund's past service liabilities with the assets is shown below. The past service liabilities have been calculated using the assumptions described in the previous section.

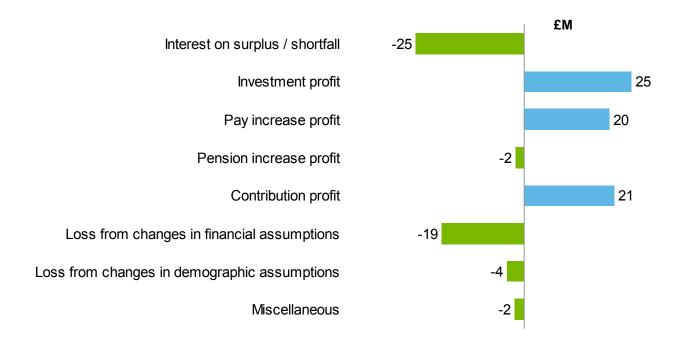
	£M
Value of past service benefits for	
Actives	214.7
Deferred members	75.0
Pensioners	251.4
Total past service liabilities	541.1
Value of assets	425.4
Past service surplus (shortfall)	(115.7)
Funding ratio	79%

Employers will need to pay additional contributions to remove this shortfall. This is considered later in this report.

Reasons for change in past service position

At the previous valuation, the Fund had a shortfall of £129.5M. The funding position has therefore improved by £13.8M over the period.

The chart below shows the key reasons for the change in funding position.



The analysis shows that the main factors affecting the funding position since the previous valuation have been:

- Investment returns on the Fund's assets above those previously assumed
- Pay increases below those assumed at the last valuation
- Payment of shortfall contributions
- Changes in pay and pension increase assumptions, relative to RPI
- Changes to demographic assumptions other than mortality

which have all improved the position; and

- Interest on the shortfall at the previous valuation
- Change in mortality assumption
- A change in the real discount rate (relative to RPI)

which have worsened the position.

The miscellaneous item includes the effect of membership movements. In particular, there have been fewer ill-health retirements than expected and more withdrawals from active service than expected, both leading to a gain.

Copyright © 2014 Aon Hewitt Limited. All rights reserved.

Addressing the shortfall

Employers will need to pay additional contributions to remove the shortfall.

We have agreed with the Administering Authority a recovery plan such that the shortfall will be removed by payment of additional contributions by the Employers over a range of different recovery periods not exceeding 25 years for most employers (although this can be extended up to 40 years in exceptional circumstances).

The recovery period used for each Employer is set out in Appendix 6. For some Employers, contribution increases will be phased in over a number of years (or 'steps'). These stepping periods are shown in Appendix 6.

The assumptions used to calculate the recovery plans for each Employer are the same as those used to calculate the Employer's past service liabilities.

The aggregate additional shortfall contributions required to remove the shortfall by the end of 25 years from 1 April 2014 are £5.6M pa, increasing at 3.9% pa. This is equivalent to approximately 7.2% of Pensionable Pay. In calculating the shortfall contributions we have assumed that Employers' payroll at 1 April 2014 will be the same as that provided for the valuation (i.e. over 2012/13). In reality the actual aggregate shortfall contributions will be higher than this due to:

- Some employers being in surplus. As a consequence the shortfall contributions in respect of those employers not in surplus are higher.
- Some employers having a recovery period of less than 25 years – most notably Powys County Council.

Terminology

Recovery plan

A plan for making good any shortfall relative to the past service liabilities.

Recovery period

The period for which any contributions to remove the shortfall are to be paid.

Shortfall contributions

The additional contributions to remove the shortfall by the end of the recovery period.

Cost to the Employers of future benefits

The table below shows the calculated cost to Employers at the valuation date of benefits in the 2014 Scheme that members will earn in the Fund in future. This rate of Employer contribution would be appropriate if the Fund had no surplus or shortfall.

These rates have been calculated using the same assumptions as used to calculate the past service liabilities.

	% of Pensionable Pay
Value of benefits building up	20.2
Death in service cash sum	0.2
Administration expenses	0.9
Less member contributions	(6.0)
Net cost to the Employers	15.3

Employers will also pay additional contributions to remove the shortfall for past service liabilities.

The cost of future benefits has increased since the previous valuation and the main reasons for this are:

- A reduction in the discount rate relative to RPI inflation
- Changes in the demographic assumptions; in particular the post retirement mortality

which have increased the cost; and

- The introduction of the 2014 Scheme
- Change in the pension increase assumption relative to RPI inflation

which have reduced the cost.

Low risk funding measure

The low risk measure shown below considers the position if no allowance is made in the discount rate for returns on the Fund assets to exceed the yields available on long dated UK government bonds as at 31 March 2013.

Comparing the low risk measure with the past service result provides an indication of the level of reliance of the valuation past service results on future assumed investment returns on the Fund's asset holdings which are uncertain, and may not be achieved. Details of the assumptions used to calculate this low risk measure are summarised in Appendix 8.

	£M
Value of past service benefits for	
Actives	354.7
Deferred members	123.3
Pensioners	319.8
Low risk value of liabilities	797.8
Value of assets	425.4
Low risk surplus/ (shortfall)	(372.4)
Low risk funding ratio	53%

Risks and uncertainties

The Fund faces a number of key risks which could affect its funding position.

These risks include:

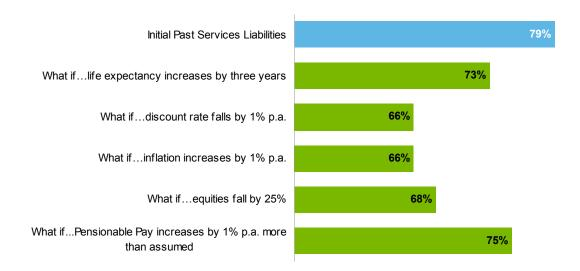
- Funding risk the risk that the value placed on the past service liabilities is set too low and proves insufficient to meet the payments as they fall due.
- Employer risk the risk that an Employer is no longer able to meet its liabilities in the Fund.
- Investment risks the risk that investment returns are lower than allowed for in the valuation, and that investment returns and assets move out of line with the liabilities, so the funding position is not stable.
- Longevity risk the risk that Fund members live for longer than assumed and that pensions would therefore need to be paid for longer resulting in a higher cost for the Fund.
- Inflation risk the risk that inflation is higher than assumed, increasing the pensions that need to be paid.
- Options for members (or other parties) the risk that members exercise options resulting in unanticipated extra costs. For example, members could swap less of their pension for cash than allowed for.

To quantify some of these risks, the chart on the following page shows the approximate impact of the following one-off step changes on the Fund's funding position on the past service liabilities basis:

- Life expectancy at age 65 is three years longer than anticipated (with corresponding increases at other ages).
- A 1% fall in long term expected investment returns (the discount rate) with no change in asset values.
- A 1% pa increase in expected price inflation (measured by CPI) and in expected Pensionable Pay increases.
- A 25% fall in the market value of equities (with no change in bond markets).
- A 1% pa increase in expected Pensionable Pay increases.

Risks and uncertainties

The chart below shows the approximate impact on the funding ratio of the one-off changes set out on the previous page with no changes in other assumptions. The top figure represents the funding ratio shown in the section "Past Service Results".



The analysis demonstrates that on the approach used the Fund is susceptible to:

- Falls in expected investment returns, or the market value of equities
- Rising inflation and pay increase expectations
- Members living longer than expected

The scenarios considered are not 'worst case' scenarios, and could occur in combination (rather than in isolation).

The low risk measure is also highly sensitive to these factors.

Individual Employer contribution rates

Employers, or groups of Employers, are set their own contribution rate which reflects their specific circumstances.

The Employer contribution rates are set by the Actuary taking into account a number of factors including:

- Administration Regulation 36 which requires the Actuary to have regard to
 - The existing and prospective liabilities
 - The desirability of maintaining as nearly constant a common rate as possible and
 - The current version of the Administering Authority's funding strategy statement.
- The results of the valuation.
- Developments since the valuation date.
- Discussions between the actuary, the Administering Authority and Employers.

Contribution rates for Employers which contribute to the Fund are set out in the Rates and Adjustments Certificate in Appendix 11.

Rates of contribution payable by individual Employers, or groups of Employers, differ because they take into account Employers' particular membership profiles and funding ratios and, in some cases, the assumptions and recovery periods are specific to an Employer's circumstances. The Actuary and the Administering Authority have agreed that increases in contribution rates for some Employers can be phased in over periods not exceeding 3 years.

Details are given in Appendix 6.

Terminology

Rates and Adjustments Certificate

Specifies the contributions payable by the Employers until March 2017.

The aggregate Employer contributions certified for the 3 years from 1 April 2014 can be summarised as follows:

Year from 1 April	% of Pensionable Pay	Aggregate shortfall contribution (£M)
2014	15.1	6.0
2015	15.1	6.2
2016	15.2	6.5

- The contributions payable by individual Employers are set out in Appendix 11.
- Payments to meet additional costs arising from early retirements and other increases in benefits are payable in addition.
- The annual shortfall contributions above are the aggregate of the shortfall contributions for individual Employers in each year.
- At the end of the period shown above, the annual shortfall contributions are anticipated to increase by approximately 3.9% pa until the end of the relevant recovery period. Thereafter, contributions are anticipated to be in line with the future service contribution rate of 15.3% of Pensionable Pay. These contributions will be subject to review at future actuarial valuations.
- Member contributions are payable in addition to the Employer contributions set out above and in Appendix 11. These are set out in the Regulations. AVCs are payable in addition.
- Contributions by active members and Employers should be paid to the Fund at such time and at such frequency as required by the Regulations. Any monetary shortfall contributions have been calculated on the basis that they are payable uniformly over the relevant year.

Copyright © 2014 Aon Hewitt Limited. All rights reserved.

Final comments

The key results from this valuation are:

The Fund's assets were £425.4M and the past service liabilities were £541.1M which correspond to

- a shortfall of £115.7M and
- a funding ratio of 79%.

The cost of future benefits building up is 15.3% of Pensionable Pay after 1 April 2014.

If the shortfall is removed over 25 years, the aggregate Employer contributions needed would be equivalent to 22.5%* of Pensionable Pay until 31 March 2039, reverting to 15.3% of Pensionable Pay thereafter.

* if the membership remains broadly stable and pay increases in line with our assumptions.

Developments since the valuation date

State Pension Age changes

The Chancellor has recently announced proposals for how State Pension Age will be linked to future changes in longevity, and indicated that these might result in State Pension Age increasing

- To age 68 by the mid 2030s
- To age 69 by the late 2040s.

This will affect normal retirement age for benefits building up after 1 April 2014 for younger members in the Fund.

We estimate that anticipating this possible change in this valuation might reduce the future service contribution rate by about 0.2% of Pensionable Pay, if no other changes were made.

In practice however we would expect this to be offset by the cost of improvements in members' longevity so the overall impact might be expected to be negligible.

Market movements since 31 March 2013

Since 31 March 2013, equity markets have generally risen, although this has been offset by a fall in bond markets and a reduction in the risk-based discount rate that would be used for employing authorities and other long term bodies. Therefore, overall, we believe that market movements since the valuation date have had little impact on the funding ratio.

Abolition of contracting-out

The Government is due to enact legislation in Spring 2014 to abolish contracting out from the State Second Pension from 6 April 2016. As a result the rebate in employee and employer National Insurance contributions will cease from that date.

At this stage there are no proposals to amend the Local Government Pension Scheme to mitigate these additional costs for employees and employers.

Monitoring the Fund

In the light of the volatility given investments do not match liabilities, we suggest the Administering Authority monitors the financial position in an appropriate manner on a quarterly basis.

Next actuarial valuation

The next formal actuarial valuation is due to take place as at 31 March 2016.

If actual experience before the next actuarial valuation is in line with the assumptions in this report, we expect the Fund's funding ratio to increase to about 82%.

Appendix 1: Legal framework

It is a legal requirement to carry out a full valuation at least once every three years.

This report was commissioned by and is produced solely for the use of the Administering Authority.

It is produced in compliance with:

- Regulation 36 of the Local Government Pension Scheme (Administration) Regulations 2008.
- The terms of the agreement between the Administering Authority and Aon Hewitt Limited, on the understanding that the report is solely for the benefit of the addressees.

Unless prior written consent has been given by Aon Hewitt Limited, this report should not be disclosed to or discussed with anyone else unless they have a statutory right to see it.

We permit the Administering Authority to release copies of this report to the following parties only:

- Any Employer which contributes to the Fund.
- The Department for Communities and Local Government.

We also permit the Department for Communities and Local Government to pass our report to the Government Actuary's Department in connection with their statutory duties. None of the above bodies have our permission to pass our report on to any other parties.

Notwithstanding such consent, Aon Hewitt Limited does not assume responsibility to anyone other than the addressees of this report.

Appendix 2: Membership data

Membership data was provided by the Administering Authority.

Active members		Number	Average age	Total pensionable pay (£000 pa)	Average pensionable pay (£ pa)	Average service (years)
Men	2013	1,678	44.5	30,120	18,755	9.5
	2010	1,692	44.1	30,432	17,986	9.5
Women	2013	4,739	44.9	47,490	10,822	5.2
	2010	4,957	43.8	51,005	10,289	4.6
Total	2013	6,417	44.8	78,059	12,932	6.6
	2010	6,649	43.9	81,437	12,248	5.9

Note: Pensionable Pay is over the year to the valuation date, and includes annualised pay for new entrants during the year. Actual part-time pay is included for part-timers. The number of members above for 2013 include 70 casual workers. The pensionable pay and service in respect of these members has however been excluded in the pay and service figures above.

Deferred members		Number	Average age	Total pension (£000 pa)	Average pension (£ pa)
Men	2013	1,394	42.2	2,059	1,477
	2010	1,205	42.4	1,660	1,377
Women	2013	4,399	44.4	2,855	649
	2010	3,706	43.6	2,052	554
Total	2013	5,793	43.9	4,914	848
	2010	4,991	43.3	3,712	756

Note: The deferred pension amounts shown above include increases up to and including April 2013 (2010: April 2010). In addition to the numbers above there were 259 (2010: 228) members who had yet to decide whether to take a transfer payment. Suitable allowance has been made for these in our calculations.

Pensioners		Number	Average age	Total pension (£000 pa)	Average pension (£ pa)
Men	2013	1,677	71.5	10,587	6,313
	2010	1,570	71.0	9,074	5,780
Women	2013	1,801	69.3	5,229	2,903
	2010	1,473	68.7	4,013	2,724
Dependants	2013	626	76.3	1,589	2,538
	2010	597	76.2	1,388	2,325
Total	2013	4,104	71.3	17,405	4,243
	2010	3,640	70.9	14,475	3,977

Note: The pension amounts shown above include the increase awarded in April 2013 (2010: April 2010). There were also 45 (2010: 40) children in receipt of pensions. Suitable allowance has been made for these in our calculations.

Copyright © 2014 Aon Hewitt Limited. All rights reserved.

Appendix 3: Membership data by Employer

The distribution of membership by Employer, as indicated by the data provided for this valuation, is shown below.

Employer	Number of active members	Total Pensionable Pay	Number of deferred pensioners	Number of pensioners and dependants
Powys County Council	6,011	71,567.7	5,425	3,786
Brecon Beacons National Park	130	2,553.4	94	46
Care First Partnership (BUPA)	54	737.7	67	127
Careers Wales Powys	24	520.3	45	42
Coleg Powys	161	2,091.6	109	45
MENCAP	1	-	1	0
Menter Maldwyn	3	-	2	0
Mirus-Wales	6	108.4	1	0
Powys Association of Voluntary Organisations	7	132.2	9	13
Presteigne Shire Hall Museum Trust	1	-	0	0
Theatr Brycheiniog	5	86.6	2	0
Brecon Town Council	4	49.2	1	1
Llandrindod Wells Town Council	1	-	0	1
Llanidloes Burial Joint Committee	1	-	0	1
Town Council of Newtown & Llanwchaiarn	2	-	2	2
Welshpool Town Council	2	-	2	7
Ystradfellte Community Council	1	-	0	0
Ystradgynlais Town Council	3	-	0	1
Knighton Town Council	-	-	1	0
Employers with no active members	-	-	32	77

Note:

In addition to the deferred numbers above there were 259 members who had yet to decide whether to take a transfer payment.

There were 45 children in receipt of pensions and these are included in the dependant figures above.

Pensionable Pay is over the year to the valuation date, and includes annualised pay for new entrants during the year. Actual part-time pay is included for part-timers.

For Employers with three or fewer members, Pensionable Pay is not shown for data privacy reasons.

Copyright © 2014 Aon Hewitt Limited. All rights reserved.

Appendix 4: Benefits

The benefits of the Local Government Pension Scheme are set out in Regulations, the principal Regulations currently being

- the Local Government Pension Scheme (Benefits, Membership and Contributions) Regulations 2007 (as subsequently amended) for membership before April 2014
- the Local Government Pension Scheme Regulations 2013 for membership from 1 April 2014

A broad summary of the benefits payable to active members as at 31 March 2014 is given below. This reflects our understanding of the Regulations at the time of writing. This may however be subject to change and readers should refer to the Regulations for further details.

	2008 (and pre-2008) Scheme	2014 Scheme
Type of scheme	Final salary	Career average revalued earnings (CARE)
Normal Retirement / Pension Age	65	Linked to State Pension Age (or age 65 if higher)
Member contributions	Between 5.5% of pay and 7.5% of full time equivalent Pensionable Pay dependent on contribution band the member is in (average 6.5%) Special provisions apply for certain categories of former manual workers.	Between 5.5% of pay and 12.5% of actual Pensionable Pay dependent on contribution band the member is in (average 6.5%)
50:50 option	Not applicable	Members can opt to pay 50% contributions for 50% of member's pension benefit (dependants' benefits not affected)

Copyright © 2014 Aon Hewitt Limited. All rights reserved.

	2008 (and pre-2008) Scheme	2014 Scheme
Pensionable Pay	Generally total pay (excluding non contractual overtime)	Generally total pay (including non contractual overtime)
Final Pay	Generally Pensionable Pay over the 12 months prior to retirement or earlier exit or, if higher, in one of the preceding two years.	Not applicable
Pensionable service	Membership of Fund (years and days), plus periods of credited service	Not applicable
Normal retirement pension	 1/60 of Final Pay for each year of Pensionable Service on or after 1 April 2008. For each year of Pensionable Service before 1 April 2008: a pension of 1/80 of Final Pay, plus a cash sum of 3/80 of Final Pay 	1/49 of revalued Pensionable Pay received during membership from 1 April 2014. The resulting accumulated pension is called the 'pension account'.
Retirement cash sum	Pension can be surrendered for additional cash sum to a maximum cash sum of one quarter of the total capital value of benefits. Conversion rate is £12 for each £1 pa of pension given up.	Pension can be surrendered for cash sum to a maximum cash sum of one quarter of the total capital value of benefits. Conversion rate is £12 for each £1 pa of pension given up.

	2008 (and pre-2008) Scheme	2014 Scheme
Early retirement pension	Reduced pension payable on retirement after age 60, or after age 55 with Employer consent. Pension calculated as for normal retirement but based on Pensionable Service to early retirement date, and reduced for early payment. Certain categories of member eligible for protection can retire on unreduced pension if their age plus Pensionable Service is greater than or equal to 85 years, with Employer consent required if under age 60.	Reduced pension payable on retirement after age 55. Pension calculated as for normal retirement but based on revalued Pensionable Pay up to early retirement date, and reduced for early payment. Certain categories of member eligible for protection can retire on unreduced pension if their age plus Pensionable Service is greater than or equal to 85 years.
Incapacity and ill-health pensions	In each case members must be permanently incapable of efficiently discharging their current duties to qualify. Tier 1 Payable to members with more than 3 months' Pensionable Service based on Final Pay at exit and potential Pensionable Service that would have been completed to Normal Retirement Age. To qualify for this benefit there must be no reasonable prospect of the member being capable of undertaking any gainful employment.	 be permanently incapable of efficiently discharging the duties of the employment they were engaged in to qualify and be incapable of immediately undertaking any gainful employment Tier 1 Payable to members with more than 2 years' Pensionable Service. Immediate payment of accrued pension, plus an enhancement equal to the amount of earned pension the member would have accrued between the date of leaving and Normal Pension Age, based on the current Pensionable Pay. To qualify for this benefit the member must be unlikely to be capable of undertaking any gainful employment before Normal Pension Age.

	2008 (and pre-2008) Scheme	2014 Scheme
Incapacity and ill-health pensions (continued)	 Payable to members with more than 3 months' service based on Final Pay at exit and Pensionable Service completed to date of exit plus 25% of the period from date of exit to Normal Retirement Age. To qualify for this benefit the member must be expected to be capable of undertaking gainful employment at some point after 3 years, but before Normal Retirement Age. 	 Tier 2 Payable to members with more than 2 years' Pensionable Service. Immediate payment of accrued pension, plus an enhancement equal to 25% of the Tier 1 enhancement. To qualify for this benefit the member must be expected to be capable of undertaking gainful employment at some point after 3 years, but before Normal Pension Age.
	 Payable to members with more than 3 months' Pensionable Service based on Final Pay at exit and Pensionable Service completed to date of exit. To qualify for this benefit the member must be expected to be capable of undertaking gainful employment at some point within 3 years of date of exit. Payable for 3 years or until gainful employment obtained, if earlier. 	Tier 3 As 2008 Scheme, but subject to members having qualifying service of 2 years or more.

	2008 (and pre-2008) Scheme	2014 Scheme
Leaving Pensionable Service	Pension payable on retirement at Normal Retirement Age based on Final Pay at exit and Pensionable Service to date of exit. Certain categories of member can retire early on unreduced pension if aged 60 or over and their age plus service is greater than or equal to 85 years. Service in this case includes the period between date of exit and date of retirement.	Pension payable on retirement at Normal Pension Age calculated as for normal retirement based on revalued Pensionable Pay during period of membership.
CARE revaluation in service	Not applicable	In line with increases in the Consumer Prices Index (CPI)
Deferred pension revaluation after leaving	 Guaranteed Minimum Pensions (GMPs) increase in deferment in line with State revaluation factors. Deferred pensions in excess of GMPs increase in line with CPI 	In line with CPI
Pension increases in payment	 GMPs accrued after 6 April 1988 increase at the lower of 3% pa and CPI Pensions in payment in excess of GMPs increase in line with CPI 	In line with CPI

	2008 (and pre-2008) Scheme	2014 Scheme
Death benefits	 A cash sum of 3 x Final Pay at exit. A partner's pension of 1/160 of Final Pay at exit for each year of Pensionable Service, including a service enhancement that would have applied had retirement due to ill-health under Tier 1 occurred at the date of death. Partners are spouses, civil partners and cohabitees. Children's pensions may be payable. 	 A cash sum of 3 x Pensionable Pay at exit. A partner's pension of 1/160 of revalued Pensionable Pay received during membership to date of death plus an enhancement to pension of 1/160 of Pensionable Pay at death for each year between death and Normal Pension Age. Partners are spouses, civil partners and co habitees. Children's pensions may be payable.
State pension scheme	The Scheme is contracted out of the State Second Pension Scheme.	The Scheme is contracted out of the State Second Pension Scheme. Note that the Government proposes abolishing contracting out from April 2016.
Protections /underpins	Pre 2008 benefits protected. Rule of 85 retained for members aged over 60 on 31 March 2016. Partial protection of Rule of 85 for members aged over 60 on 31 March 2020.	Pre 2014 benefits protected (including link to eventual Final Pay). Underpin of benefits on 2008 Scheme structure for members aged over 55 in April 2012. Rule of 85 protections where applicable will continue to apply in the 2014 Scheme.
Vesting period	A refund of member contributions is paid for members leaving membership with qualifying service of less than 3 months.	A refund of member contributions is paid for members leaving membership with qualifying service of less than 2 years.

Appendix 5: Consolidated revenue account

We show a summary of the revenue and outgo of the Fund since the previous valuation below.

		Total
		£000s
Fund as at 31 Ma	arch 2010	323,778
Income		
Contributions	Employer normal	52,536
	Employer additional	1,581
	Employee	14,589
Transfers-in		3,346
Investment incom	ne	10,487
Other		257
Total income		82,796
Outgo		
Pensions paid		48,698
Retirement cash	sums	10,073
Transfers-out		2,088
Refunds of contri	butions on leaving	11
Expenses	Investment	4,539
	Administration	2,285
Death benefits pa	aid	889
State scheme pre	emiums	1
Total outgo		68,584
Change in market value		87,374
Fund as at 31 March 2010		425,364

Copyright © 2014 Aon Hewitt Limited. All rights reserved.

Appendix 6: Employer funding strategies

An Employer's funding strategy depends on its own circumstances. Key details for each Employer are set out below. See the sections on Funding Objective and the Glossary in Appendix 12 for more details.

Employer	Recovery period (years)	Stepping period (if any) (years)	Subsuming Employer (if any)
Brecon Beacons National Park	14.5		
Care First Partnership (BUPA)	2.1		Powys County Council
Careers Wales Powys	25.0		
MENCAP	n/a		Powys County Council
Menter Maldwyn	25.0		Powys County Council
Mirus-Wales	n/a		Powys County Council
Powys Association of Voluntary Organisations	21.6		Powys County Council
Powys County Council	23.4		
Presteigne Shire Hall Museum Trust	n/a		Powys County Council
Theatr Brycheiniog	14.2		Powys County Council
Brecon Town Council	25.0	3	
Llandrindod Wells Town Council	25.0		
Llanidloes Burial Joint Committee	25.0	3	
Town Council of Newtown & Llanwchaiarn	25.0		
Welshpool Town Council	40.0		
Ystradfellte Community Council	25.0	3	
Ystradgynlais Town Council	25.0	3	

Copyright © 2014 Aon Hewitt Limited. All rights reserved.

Appendix 7: Assumptions used to evaluate the liabilities

The assumptions used for calculating the past service liabilities and the cost of future benefit accrual are summarised below. Different assumptions are used for the low risk measure, as set out in Appendix 8.

Financial assumptions

Discount rate	5.3% pa
Rate of Pensionable Pay increases (in addition to promotional increases)	3.9% pa
Rate of RPI price inflation	3.3% pa
Rate of CPI price inflation	2.4% pa
Rate of revaluation of pension accounts	2.4% pa
Rate of pension increases	
on non GMPs	2.4% pa
on post 88 GMPs	2.0% pa
Rate of deferred pension increases	2.4% pa
Administration expenses	0.9% of Pensionable Pay

Demographic assumptions

Pre-retirement base mortality	Males: 50% of Standard SAPS Normal Health tables Females: 50% of Standard SAPS Normal Health tables		
	1 emales. 30 % of standard GAL S Normal Fleath tables		
Post-retirement base	Males: 100% of Standard SAPS Normal	Health tables	
mortality (normal health retirements)	Females: 100% of Standard SAPS Normal Health tables		
Post-retirement base	Males: 100% of Standard SAPS III Health tables		
mortality (ill health retirements)	Females: 100% of Standard SAPS III Health tables		
Improvements to base mortality	An allowance for improvements between 2002 and 2013 and an allowance for future improvements have been made in line with the CMI 2012 Core Projections assuming a long-term annual rate of improvement in mortality rates of 1.5% pa for men and women.		
Promotional salary increases	Allowance has been made for age-related promotional increases (see sample rates below).		
Withdrawals	Allowance has been made for withdrawals from service (see sample rates below). On withdrawal, members are assumed to leave a deferred pension in the Fund.		
Retirement age	Members were assumed to retire at the following ages:		
	Member group	Assumed age at retirement	
	Active members with protected Rule of 85 age (joined LGPS before 1 October 2006 and attain age 60 before 1 April 2020)	Rule of 85 age (or age 60 if higher). Any part of their pension payable from a later age will be reduced.	
	All other active members	Age 65.	
		Post 2014 pensions will be reduced if the member's State Pension Age is projected to be over age 65 at that point.	
	Deferred members who left the Fund before 1 April 2013 with protected Rule of 85 age	Rule of 85 age (or age 60 if higher). Any part of their pension payable from a later age will be reduced.	
	Deferred members who left the Fund before 1 April 2013 with no protected Rule of 85 age	Age 65.	
Retirement due to ill- health	Allowance has been made for retirements due to ill-health. Proportions assumed to fall into the different benefit tiers are:		
	Tier 1 70% Tier 2 15% Tier 3 15%		
Retirement cash sum	Each member was assumed to surrender pension on retirement, such that total cash received (including any accrued lump sum from pre 2008 service) is 70% of the permitted maximum.		

Take up of 50:50 option	An allowance consistent with that used by the Government Actuary's Department in the costing of the 2014 Local Government Pension Scheme based on an assumption of 10% of members earning less than £21,000 electing to join the 50:50 scheme
Family details	Men were assumed to be three years older than his wife/partner.
	90% of non-pensioners were assumed to be married or have a spouse, civil partner or co-habitee ('partner') at retirement or earlier death.
	90% of pensioners were assumed to be married or have a partner at age 65 or younger.
	Partners were assumed to exhibit the same mortality as pensioners of the same sex who retired in normal health.
	No allowance for children's pensions.

Sample rates

Current age	Percentage leaving the Fund each	Percentage leaving the Fund each year as a result of withdrawal from service		Percentage promotional pay increase over year	
year as a result of ill-health	Men	Women	Men	Women	
20	0.00	20.0	20.0	3.5	3.5
25	0.02	16.6	16.6	3.2	2.9
30	0.03	13.2	13.2	1.9	0.0
35	0.05	9.3	9.3	0.6	0.0
40	0.07	5.4	7.4	0.0	0.0
45	0.13	4.1	5.6	0.0	0.0
50	0.19	2.7	3.7	0.0	0.0
55	0.44	1.4	1.9	0.0	0.0
60	0.69	0.0	0.0	0.0	0.0

Appendix 8: Assumptions for low risk measure

The low risk measure considers the position if no allowance is made in the discount rate for returns on the Fund assets to exceed the yields available on long dated UK government bonds as at 31 March 2013, as shown below.

All other assumptions are the same as shown in Appendix 7.

Financial Assumptions

Discount rate 3.2% pa

Appendix 9: Membership experience

We have compared the actual numbers of deaths, retirements and other exits since the previous valuation with the numbers expected on the assumptions used for the current valuation:

Type of exit	Men	Women
Death in service		
Actual	7	9
Expected	5	12
Withdrawals (excluding refunds)		
Actual	462	1,761
Expected	322	978
Normal and voluntary retirements		
Actual	124	202
Expected	198	251
III-health retirements		
Actual	9	21
Expected	11	27
Severance and redundancy retirements		
Actual	37	58
Expected	0	0

Appendix 10: Current contribution rates

Details of the contributions payable by Employers in the year ended 31 March 2014 are set out below.

Employer	Pensionable Pay %	Additional monetary amount £
Powys County Council	23.2%	-
Brecon Beacons National Park	19.3%	-
Brecon Town Council	17.9%	3,400
Care First Partnership (BUPA)	18.3%	133,000
Careers Wales Powys	16.4%	66,000
MENCAP	21.4%	-
Menter Maldwyn	17.8%	-
Mirus-Wales	18.3%	-
Llandrindod Wells Town Council	17.9%	-
Llanidloes Burial Joint Committee	25.6%	-
Powys Association of Voluntary Organisations	15.0%	10,600
Presteigne Shire Hall Museum Trust	21.4%	430
Theatr Brycheiniog	14.7%	-
Town Council of Newtown & Llanwchaiarn	17.9%	2,000
Welshpool Town Council	34.1%	-
Ystradfellte Community Council	17.9%	100
Ystradgynlais Town Council	17.9%	2,900

Appendix 11: Rates and Adjustments Certificate

Actuarial certificate given for the purposes of Regulation 36 of the Local Government Pension Scheme (Administration) Regulations 2008

In accordance with Regulation 36 of the Local Government Pension Scheme (Administration) Regulations 2008 (the 'Administration Regulations'), we certify that contributions should be paid by Employers at the following rates for the period 1 April 2014 to 31 March 2017.

- A common rate of 15.3% of Pensionable Pay.
- Individual adjustments which, when added to or subtracted from the common rate, produce the following minimum Employer contribution rates

Employer	Contribution rate 1 April 2014 to 31	Additional monetary amount Year commencing 1 April		
	March 2017 % Pensionable Pay	2014 £	2015 £	2016 £
Scheduled bodies				
Powys County Council	15.2%	5,800,000	6,000,000	6,300,000
Brecon Beacons National Park	13.9%	140,200	145,200	151,300
Brecon Town Council	20.4%	2,530	2,860	3,200
Llandrindod Wells Town Council	19.2%	-	-	-
Llanidloes Burial Joint Committee	20.4%	860	1,020	1,180
Town Council of Newtown & Llanwchaiarn	20.4%	1,500	1,500	1,600
Welshpool Town Council	20.4%	7,300	7,500	7,800
Ystradfellte Community Council	20.4%	70	80	100
Ystradgynlais Town Council	20.4%	1,960	2,410	2,870
Admission bodies				
Care First Partnership (BUPA)	6.7%	-	-	-
Careers Wales Powys	18.3%	13,500	14,000	14,600
MENCAP	21.4%	-	-	-
Menter Maldwyn	16.8%	2,300	2,400	2,500
Mirus-Wales	16.6%	-	-	-
Powys Association of Voluntary Organisations	15.9%	9,400	9,700	10,100
Presteigne Shire Hall Museum Trust	27.1%	-	-	-
Theatr Brycheiniog	14.9%	-	-	-

Copyright © 2014 Aon Hewitt Limited. All rights reserved.

This report was prepared for the sole and exclusive benefit of Powys County Council ("Client"). Aon Hewitt does not accept or assume any duty of care, nor any responsibility or liability, to any third party in respect of the contents of this report.

The contributions shown above represent the minimum contributions to be paid by each Employer. Employers may choose to pay additional contributions from time to time subject to the Administering Authority's agreement.

Where payments due from an Employer are expressed as monetary amounts, the amounts payable by that Employer should be adjusted to take account of any amounts payable, in respect of a surplus or shortfall to which those monetary payments relate, by new employers created after the valuation date which have been credited with proportions of the assets and liabilities of the relevant Employer. Any adjustment should be as advised by the Fund Actuary.

Additional contributions may be required in respect of any additional liabilities that arise under the provisions of Regulations 30, 31, 35 and 38 of the 2013 Regulations and Employers payable over a period of up to 3 years will be notified of such contributions separately by the Administering Authority.

Additional contributions may be payable by any Employers which have ceased to participate in the Fund since 31 March 2013 and these will be certified separately.

Contribution rates for Employers commencing participation in the Fund after 31 March 2013 will be advised separately.

This certificate should be read in conjunction with the notes overleaf.

Signed on behalf of Aon Hewitt Limited

Chris Archer FIA

Fellow of the Institute and Faculty of Actuaries

31 March 2014

Aon Hewitt Limited 25 Marsh Street Bristol BS1 4AQ Becky Durran FIA

Fellow of the Institute and Faculty of Actuaries

Notes to Actuary's certificate

The contribution rates certified have been assessed using the actuarial methods and assumptions detailed in our report dated 31 March 2014.

These assumptions imply the following levels of new retirement liabilities from active membership status:

Type of Retirement	Anticipated retirements over 4 year period from 1 Ap 2013 to 31 March 2017		
	Number	New Pension £'000	
Normal, late and voluntary under Regulations 30(1), 30(3) and 30(5) of the 2013 Regulations or Regulation 16 or 30 of the Benefits Regulations	680 3,497		
Comments on Funding	Such retirements are generally 'cost neutral'. Additional funding would not normally be required if actual retirements exceed the number anticipated, unless retirements occur before Normal Pension Age and no reduction for early payment applies. The Administering Authority requires separate funding of any additional liabilities arising from such retirements and, as such, the financial impact of these retirements is neutral.		
III-health under Regulation 35 of the 2013 Regulations or Regulation 20 of the Benefits Regulations	53 244		
Comments on Funding	Such retirements increase costs due to the early payment of enhanced benefits. If actual retirements exceed the number anticipated, and no action is taken before the next valuation, this would be identified as a source of loss at the next valuation. In accordance with Regulation 64(6)(b) of the 2013 Regulations the Administering Authority should monitor the number of ill-health retirements arising over each Fund year and refer the position to the Actuary if numbers exceed the levels implied above.		

Type of Retirement	Anticipated retirements over 4 year period from 1 April 2013 to 31 March 2017		
	Number	New Pension £'000	
Severance and redundancy under Regulation 30(7) of the 2013 Regulations or Regulation 19 of the Benefits Regulations	Nil		
Comments on Funding	Such retirements increase costs due to the early payment of benefits. Any enhancement of benefits through the Fund would increase costs further. The Administering Authority requires separate funding of liabilities arising from such retirements and, as such, the financial impact of these retirements is neutral.		
Flexible retirement under Regulation 30(6) of the 2013 Regulations or Regulation 18 of the Benefits Regulations	Nil Nil		
Comments on Funding	Such retirements are generally 'cost neutral'. Additional funding would not normally be required if actual retirements exceed the number anticipated, unless retirements occur before Normal Pension Age and no reduction for early payment applies. The Administering Authority requires separate funding of any additional liabilities arising from such retirements and, as such, the financial impact of these retirements is neutral		

In this certificate references to

- the 2013 Regulations mean the Local Government Pension Scheme Regulations 2013
- the Benefits Regulations mean the Local Government Pension Scheme (Benefits, Membership, and Contributions) Regulations 2007
- the Administration Regulations mean the Local Government Pension Scheme (Administration) Regulations 2008

Appendix 12: Glossary

Active member

A person who is employed by an employer participating in the Fund, and is paying (or is treated as paying) contributions to the Fund (includes certain members temporarily absent, eg due to family leave or sickness).

Admission Body

An Employer admitted pursuant to an admission agreement

Attained age method

This is one of the methods used by actuaries to calculate a contribution rate to the Fund. This method calculates the present value of the benefits expected to build up over members' expected remaining membership of the Fund expressed as a percentage of their expected future pensionable pay. It allows for projected future increases to pension accounts through to retirement or date of leaving service. The method is based on the current membership and takes no account of the possibility of further members joining the Fund. If there are no new members, this method would be expected to result in a stable contribution rate as a percentage of pay, once surpluses or shortfalls are taken into account, and if all the other assumptions are borne out. However, if more members join the Fund to replace older leavers, the contribution rate can be expected to fall.

Best estimate

Best estimate assumptions are such that the eventual outcome is considered equally likely to be higher or lower than the best estimate.

Consumer Prices Index (CPI)

This is the price inflation index that increases to pensions and deferred pensions paid by the Fund are based on. It is published every month by the Office of National Statistics.

Deferred member

A former employee who has left active membership, but has not yet received any benefits from the Fund and is prospectively entitled to receive a deferred pension from his/her Normal Pension Age.

Discount rate

This is used to place a present value on a future payment. A 'low risk' discount rate is usually derived from the investment return achievable by investing in UK government bonds. A discount rate higher than the 'low risk' rate is often used to allow for some of the extra investment return that is expected by investing in assets other than UK government bonds.

Funding objective

To hold sufficient and appropriate assets to cover the funding target.

Funding ratio

This is the ratio of the value of assets to the funding target.

Funding strategy statement

A document prepared by the Administering Authority in accordance with the Administration Regulations which sets out the funding strategy adopted for the Fund. The Actuary must have regard to this statement in preparing this actuarial valuation.

Funding target

An assessment of the present value of the benefits that will be paid from the Fund in the future, normally based on pensionable service prior to the valuation date. Under the current Funding Strategy Statement the funding target is equal to the past service liabilities calculated using a prudent set of assumptions.

Future service contribution rate

The contribution rate (expressed as a percentage of Pensionable Pay) required to meet the cost of benefits which will accrue to members in future.

Guaranteed Minimum Pensions (GMPs)

Most Funds that were contracted out of the State Earnings Related Pension Scheme (SERPS) before April 1997 have to provide a pension for service before that date at least equal to the Guaranteed Minimum Pension (GMP). This is approximately equal to the SERPS pension that the member would have earned had the Fund not been contracted out. GMPs ceased to accrue on 6 April 1997 when the legislation changed.

Orphan body

This is an admission body or other employer whose participation in the Fund may cease at some future point in time, after which it is expected that the Administering Authority will have no access to future contributions in respect of the employer's liabilities in the Fund once any liability on cessation has been paid.

Past service liabilities

This is the present value of the benefits to which members are entitled based on pensionable service to the valuation date, assessed using the assumptions agreed between a Fund's Administering Authority and the Actuary. It generally allows for projected future increases to pay through to retirement or date of leaving service.

Present value

Actuarial valuations involve projections of pay, pensions and other benefits into the future. To express the value of the projected benefits in terms of a cash amount at the valuation date, the projected amounts are discounted back to the valuation date by a discount rate. This value is known as the present value. For example, if the discount rate was 6% a year and if we had to pay a cash sum of £1,060 in one year's time the present value would be £1,000.

Projected unit method

One of the common methods used by actuaries to calculate a contribution rate to a Fund.

This method calculates the present value of the benefits expected to accrue to members over a control period (often one year) following the valuation date. The present value is usually expressed as a percentage of the members' pensionable pay. It allows for projected future increases to benefits through to retirement or date of leaving service. Provided that the distribution of members remains stable with new members joining to take the place of older leavers, the contribution rate calculated can be expected to remain stable, if all the other assumptions are borne out. If there are no new members however, the average age will increase and the contribution rate can be expected to rise.

Prudent

Prudent assumptions are such that the actual outcome is considered to be more likely to be favourable, than unfavourable, than the best estimate assumption. For example, prudent assumptions are more likely to overstate than understate the amount of money actually required to meet the cost of the benefits.

Rates and Adjustments Certificate

A certificate required at each actuarial valuation by the Regulations, setting out the contributions payable by employers for the next 3 years.

Copyright © 2014 Aon Hewitt Limited. All rights reserved.

This report was prepared for the sole and exclusive benefit of Powys County Council ("Client"). Aon Hewitt does not accept or assume any duty of care, nor any responsibility or liability, to any third party in respect of the contents of this report.

Recovery period

The period over which any surplus or shortfall is to be eliminated.

Recovery plan

Where a valuation shows a funding shortfall against the past service liabilities, a recovery plan sets out how the Administering Authority intends to meet the funding objective.

Regulations

The statutory regulations setting out the contributions payable to and the benefits payable from the Local Government Pension Scheme and how the Funds are to be administered. They currently comprise the following sets of regulations:

1997 Regulations
 Local Government Pension Scheme Regulations 1997

Administration Regulations
 Local Government Pension Scheme (Administration) Regulations

2008

Benefits Regulations
 Local Government Pension Scheme (Benefits, Membership, and

Contributions) Regulations 2007

Transitional Regulations
 Local Government Pension Scheme (Transitional provisions) 1997

From April 2014 the following will set out the new 2014 Scheme:

2013 Regulations
 Local Government Pension Scheme Regulations 2013

2014 Transitional Regulations
 Local Government Pension Scheme (Transitional Provisions,

Savings and Amendment) Regulations 2014

Scheduled body

Employers which participate in the Fund under Schedule 2 of the Administration Regulations.

Shortfall

Where the assets are less than the Funding Target, this is the Funding Target less the value of assets.

Shortfall contributions

Additional contributions payable by employers to remove the shortfall by the end of the recovery period.

State Pension Age (SPA)

Age at which State pensions are payable. Current legislation specifies the following ages:

- Currently age 65 for men; transitioning to age 65 for women by 2018.
- Current legislation transitions State Pension Age for both men and women to age 68 by 2046, as follows:
 - to age 66 by 2020
 - to age 67 by 2036
 - to age 68 by 2046

Legislation to bring forward the increase to age 67 to 2028 is expected to be enacted in Spring 2014.

The Government has announced further proposed changes to link changes in State Pension Age to improvements in longevity.

Subsumption

When an admission body or other employer ceases participation in the Fund, so that it has no employees contributing to the Fund, once any contribution on cessation under the regulations has been paid, the Fund will normally be unable to obtain further contributions from that employer (eg if future investment returns are less than assumed). It is however possible for another long term employer in the Fund (generally a scheduled body) to agree to be a source of future funding should any funding shortfalls emerge on the original employer's liabilities. The long term employer effectively subsumes the assets and liabilities of the ceasing employer into its own assets and liabilities.

In this document this is known as subsumption. In this document the liabilities of the admission body or other employer being subsumed are referred to as subsumed liabilities.

Strains

These represent the cost of additional benefits granted to members under a discretion of the employer or the Administering Authority. They include the cost of providing enhanced benefits on retirement or redundancy.

Surplus

Where the funding target is less than the value of assets, this is the value of assets less the funding target.

Transfer value

Members generally have a legal right to transfer their benefits to another pension arrangement before they retire. In taking a transfer, members give up their benefits in a Fund, and a sum of money (called the transfer value) is paid into another approved pension fund. This is used to provide pension benefits on the terms offered in that fund.